# titan furniture

The Directory 2022

# **titan** furniture

# HELLO, WE ARE TITAN.

We're a worldwide designer, manufacturer and distributor of the strongest and finest range of classroom furniture and are part of the tc group.

We recognise that in an educational environment, comfort is key to help improve concentration and a student's ability to learn. We endeavour to ensure that our furniture is durable, supportive and appropriate for all learning spaces.

That's why we were the first UK manufacturer and distributor to meet British ergonomic standards set out by the technical committee for Europe.

One of the biggest battles in education is making sure it is tailored to an individual's specific needs. One way of tackling this is by making the learning environment as flexible as possible.

This catalogue includes an extensive range of furniture for all key stages spanning from Foundation all the way up to post 16 years. The age range and variation in product type allow you to create a flexible and collaborative learning environment.

### **OUR VALUES**

Do what is right, always do it together, be extraordinary, aim high and keep it real.

Our way of thinking always starts with 'people first'. Being real and bringing our everything really, be it the materials authentic selves to work each day helps build trust and accountability among our teammates, which creates a positive thing. Each of us brings a different talent environment to do our best work. We collaborate with our co-workers and finest education furniture. clients - valuing each other's ideas and believing that teamwork will produce the best results.

And every one of us cares. About we use, the environments we create or simply about always doing the right to the table, and together we make the

# CONTENTS

03	We are Titan	48	Tables
06	Environment & Recycling	50-51	Tables
07	Titan's Circular Economy	52-53	Exam Desks
08	Standards	54-55	Multipurpose Tables
09	Certification & Guarantees	56-57	Folding Tables
10	Our Services	58-59	Tilting Tables
11	Delivery	60-61	Cove Desk
12	Nursery / Primary	62	Storage
14-15	Infant	64-65	Small Trays
16-17	Floor Cushion & T-Bag	66-67	Medium Trays
		68-69	Large Trays
18	Primary / Secondary	70-71	Steel Storage
20-21	One Piece	72-73	Wooden Storage
22-23	4-Leg		
24-25	Skid	74	Breakout
26-27	Swivel Chairs	76-77	Chairs - Soft Seating
28-29	Swivel Stools	78-79	Phonics
30-31	Move	80-81	Picnic
32-33	Stools		
34-35	High Chair	82	Teacher Furniture
		84-85	Teacher Furniture
36	Secondary / Further		
38-39	Arc Four-Leg, Four-Leg with Brace,	86	Screens & Whiteboards
	Skid & Reverse Cantilver	88-89	Mobile Screens
40-41	Arc High Stool, Mobile Four-Leg	90	Screen Accessories
	& Dynamic 3D Tilt		
42-43	Arc Community & Swivel	91	Tray Swatches
44-45	Folding Chairs		
46-47	Titan Accessories		

### **ENVIRONMENT & RECYCLING**

Here at Titan, we recognise that respecting the environment has never been so important, and therefore we want to make sure we do our part in having the smallest negative impact possible.

So much so, waste from our production of Titan chairs or chairs that do not meet our quality control standards are either recycled and used to make general household objects such as milk crates, supermarket bread baskets and wheelie bins. The metal and plastic components can be refurbished and reused to ensure we continuously feedback into the production of new Titan Chairs and reduce our impact on the environment.

Concern for the environment and the connection humans have with it is an integral and fundamental part of

Titan's corporate business strategy and this reflects in our products. We have launched our first ever sustainable, contemporary, wooden classroom chair that is available in the form of a stacking, canteen and conference chair.

Crafted from layers of premium beech veneer, it is FSC certified, which means the product is environmentally friendly and protects and maintains high conservation value forests.



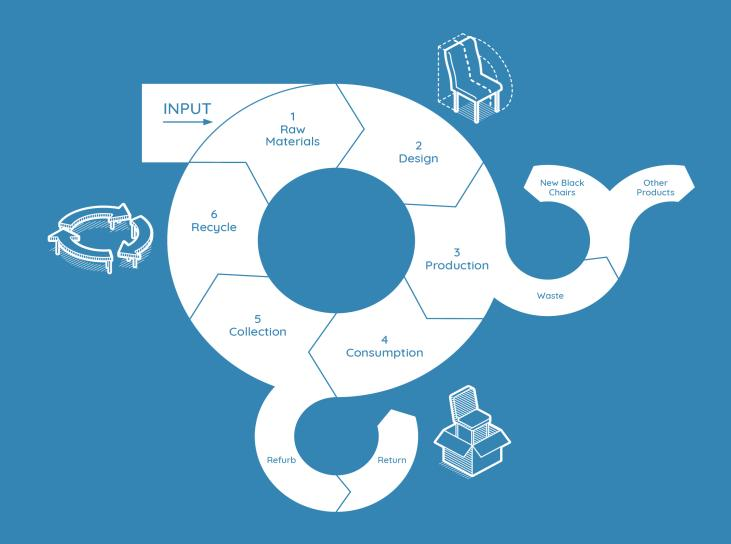
#### Biophilic design

In education spaces, being able to connect with nature is proven to increase rates of learning, concentration and attendance.

This connection to nature is called Biophilia, and it focuses on human beings' innate attraction to nature and natural processes. Biophilia was first introduced by psychologist Edward O Wilson in the '80s after he observed modernisation and urbanisation were causing people to lose their connection with nature. As technology becomes commonplace in contemporary society, the importance of Biophilia today cannot be overemphasised.

### TITAN'S CIRCULAR ECONOMY

- 1. We sustainably source all our materials at Titan. Any leftover plastic waste that cannot be mechanically recycled is sent to Plastic Energy. Plastic Energy chemically recycle plastic waste and uses the energy produced to operate their recycling plants for years to come.
- 2. By using predominately plastic and steel all Titan branded furniture is fully recyclable
- 3. The design of Titan chairs is carefully thought out for both their use and their reuse. The continuous design ensures there are no pinch points or sharp edges, great for children in educational settings, and also ensures no unnecessary materials are used, such as binding glue. The legs on plastic chairs are gas injected which allows the legs to be hollow and minimise the amount of plastic use.
- 4. During the production of our Titan chairs, we minimise the amount of waste. Still, the small amount that does get wasted during production is made into new black chairs, milk crates or wheelie bins by mechanically recycling plastic.
- 5. We offer up to 20 year guarantees on our Titan chairs, and also replace components wherever possible.
- 6. If for some reason up to 20 years is just too long for you, we can collect your old chairs and feed them back into making something new!



### **STANDARDS**

We make all our products with comfort and durability in mind. We know that school furniture needs to support children, improve their posture, and endure the demanding environments of classrooms. Our furniture is constructed to be ultra-strong so that it can withstand high impacts while still being easy to maintain.



#### **Designed for Classrooms**

Our furniture is designed to suit various classroom environments. Our seating comes in a range of sizes and colours and is strong and durable yet light weight for easy moveability to create stimulating classrooms.



#### Independently Tested

All of our products are independently tested to conform to the latest British Standards for ergonomics, strength and stability.

- Ergonomics for schools BS EN 1729:1
- Strength and stability for schools BS EN 1729:2



#### **Ergonomics**

Our seating ranges have ergonomically designed back angles to promote a positive S shaped spine, which reduces the risk of lower back pain. The chairs are produced in a range of sizes to best accommodate children of all ages.



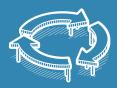
#### Safetu

Designed for the needs of the classroom, our products are anti-tamper and low maintenance. There are no sharp edges on any of our products and most of our chairs have no pinch points and many also have anti-tilt legs.



#### ISO 9001 - Oualitu Contro

We comply with ISO 9001 quality control standards which ensures our products and services are of the highest possible quality. This provides you with complete peace of mind during the ordering process and product life-cycle.



#### Recuclable

We are committed to trying to provide environmentally friendly products. All of our metal and plastic can be recycled to help you meet your recycling targets.



#### Strenath

Our furniture range is constructed to be ultra-strong and withstand the toughest classroom environments. Titan products are built using high durable polypropylene and super strong steel.



#### Longeviti

We are very confident in the quality of our products. That is why our entire range comes with extensive guarantees which protect you against the unlikely event of product failure.

### **CERTIFICATION & GUARANTEES**

We only supply premium furniture products that are industry certified and have gone through extensive quality controls. As a result, we confidently offer long guarantees with our range.

All our seating products carry a 5-year guarantee as standard, unless indicated otherwise. Our standard guarantee applies when the product has been maintained and used for the purpose intended, under normal conditions. Replacements necessitated by accidents, improper care or use, negligence or a natural breakdown of colours and materials over an extended period of time and use are not covered.

Our Titan One Piece chairs come with an impressive 20-year guarantee. They are made from ultra-strong polypropylene and are well documented in terms of their longevity, comfort and safety in the school environment. They have no screws making them tamper proof and have no sharp edges to prevent damage or injury.


# EN 1729 Size Colour Coding

We conform to EN 1729 standards of colour coding different size seating for children.

That is why several of our seating ranges such as the Skid and 4-Leg have different colour feet depending on the size of the chair.

#### FSC approved

Titan's new wooden chair is also FSC tree tick approved which ensures the process of making this chair is environmentally appropriate.



### OUR SERVICES

Dedicated to making your ordering experience as smooth as possible by tailoring your order especially for you; you can complete your Titan order with the help of our other services below:




#### Unlimited Colours

You can order your Titan chairs in almost any colour you desire, the possibilities are endless! Simply send us a sample of the colour you wish your chairs to match and we'll take care of the rest.

- A minimum order of 300 chairs will be manufactured at no extra cost.
- Orders for fewer than 300 chairs may be subject to a surcharge.
- Please allow up to 12 weeks for delivery of special colours.

The Titan One Piece sizes T5 and T6 are moulded in the UK allowing us to deliver special colours and larger project quantities in these sizes much quicker. Up to 1800 chairs can be delivered on just one of our super size curtain sided delivery trucks!



#### Upholsteru

All Titan chairs can be fitted with an upholstered seat pad for added user comfort. These are available as standard in any colour in the Bradbury Pyra or Advantage fabric range. Both fabric ranges and foams are fire retardant. Unlimited fabrics and colours are available on request.

### **DELIVERY**

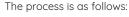
We have a few delivery services available, all tailored to you and your specific requirements. If you need any more information about any of the services outlined below, please contact our sales team and they will be delighted to assist you.



#### Delivery & Installation

We offer a quality Delivery and Installation service which takes the stress out of setting up your new furniture.

An installation team will deliver and install to an onsite location of your choice. Upon completion of any installation all unwanted packaging will be removed, and where possible, recycled, leaving the site ready for immediate use. All of our delivery and installation staff are fully insured and health and safety certified.

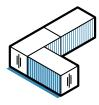


- You will be able to book a delivery slot within or outside opening times.
- We will ascertain any issues that may prevent delivery (i.e. parking restrictions).
- All ordered products will be checked before leaving our warehouse.
- You will receive a call 1 hour prior to delivery to prepare you for our team's arrival.
- Delivery will be carried out by our dedicated Titan drivers using our own vehicles.
- The goods will be unpacked and inspected to ensure nothing is damaged.



#### Room of Choice

If you need some additional assistance, but not full delivery and installation, our Room of Choice option is the service for you. We offer a two person delivery, to the room the products are being used. We take out all the heavy lifting and transporting of goods, leaving everything exactly how you want it.



#### Containerised

All Titan furniture products can be supplied in 40 foot cubed and 20 foot cubed container quantities for shipping to any address worldwide. Choosing direct container delivery will reduce the carbon footprint and cost of your order.

#### Please note:

Some items may come in component form for container deliveries.



#### Nominated Day

We endeavor to make life just that little bit easier for all our customers. Our Nominated Day delivery service is tailored to fit around you. You choose the day and time slot: we'll do the rest.



#### **Assembled Chair**

We understand that sometimes assembling chairs can be time-consuming. Here at Titan we take that problem away by offering an Assembled Chair service. Your chair will arrive built, fully functioning, boxed, and ready to use.





### **INFANT**

The Titan One Piece, and Titan 4-Leg infant chairs have been specifically designed for children aged 3 to 6 years in classroom environments. These infant chairs are ultra-strong, tamper-proof, have anti-tilt legs, an optional antibacterial additive and the continuous one-piece design ensures there are no pinch points or sharp edges to cause injuries.





#### ONE PIECE SIZE 1 // AGES 3 - 4

	Overall Dimensions		Seat E	Dimensi	ons		
T1	D320 W360 H513		D279	W275 H	H260		
T1AN	D320 W360 H513		D279	W275 H	1260		
Weight capacity: 97 Storage: Stacks 15	'kg	GN	В	R	Υ	ı	l



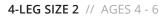
#### ONE PIECE SIZE 2 // AGES 4 - 6

	Overall Dimensions		Seat E	Dimensi	ons	
T2	D343 W363 H563		D279	W275 H	H310	
T2AN	D343 W363 H563		D279	W275 H	H310	
Weight capacity: 9 Storage: Stacks 15	7kg	GN	В	R	Υ	L
		С	СВ	Р		



STACKABLE

	Overall Dimensions		Seat	Dimensi	ons	
T12	D375 W420 H665		D296	W387 I	H350	
Weight capo	icity: 95kg	GN	В	Р	R	0
		Υ	L	СВ	С	П





### **T-BAGS**

The T-Bag collection is a perfect solution for a flexible educational environment. They're lightweight and easy to move around, which makes these products ideal for classrooms and school libraries.











#### **GOLIATH**

	Overall Dimensions
T-BAG-GOLIATH	D2000 W1320 H200

- Wipe clean cover
- No liner
- 15 cuft polybead filling

GN	RB	Р	R	

#### **MEDIUM**

	Overall Dimensions
T-BAG-MEDIUM	D750 W750 H650


- Easily removed wipe clean or dry clean cover3.5 cuft polybead filling

GN	RB	Р	R	0
Υ	L	SB	вк	НР



-	FLOOR						
		Overall Dimension	ons				
	T-BAG-FLOOR	W680 H680					
•	washable cove	r	GN	RB	Р	R	0
•	1.5 cuft polybed	d filling	V		CD	Dν	ШΒ





## **ONE PIECE**

The Titan One Piece infant chair is for children aged 6 to 14+ years, in the harshest classroom environments. It is ultra-strong, tamper-proof, has anti-tilt legs and its continuous one-piece design ensures there are no pinch points or sharp edges to cause injuries.







**SIZE 3** // AGES 6 - 8

	Overall Dimensions					Dimensi	ons	
Т3	D384 W435 H600			D331 W340 H350				
Weight capacity: 103 Stack: 15	7kg	GN	В	Р	R	Υ	L	СВ
		С	МВ					

**SIZE 4** // AGES 8 - 11

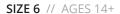
	Ov	Overall Dimensions Seat Dimens					ons	
T4	D4	0408 W435 H690 D331 W340 H380						
Weight capa Stack: 15	icity: 107kg	GN	В	Р	R	Υ	L	СВ
		С	МВ	Ш				






**SIZE 5** // AGES 11 - 14

	Ove	rall Dime	ensions		Seat [	Dimensi	ons	
T5	D48	6 W480	H799		D414 '	w370 ⊦	1430	
Weight capa Stack: 15	city: 115kg	GN	В	Р	R	Υ	L	0
		СВ	С	вк	GR	BU	МВ	П



	Over	Overall Dimensions				Seat Dimensions				
Т6	D510	D510 W482 H829				D414 W370 H460				
Weight capacity: Stack: 15	158kg	GN	В	Р	R	Υ	L	О		
		СВ	С	вк	GR	BU	МВ	Ш		



## 4-LEG

The Titan 4-Leg chair is a super sturdy yet stylish classroom chair for children aged 6 to 14+ years. It can withstand the heavy-duty day to day use of an educational environment while retaining a formal look. Moulded from one piece of impact resistant polypropylene and bolted to a super strong tubular steel frame, this is one of the more durable Titan chairs. It also comes with tamper proof fixings and anti-tilt rear legs to provide extra safety for the user.



ROOM LUMBAR ANTI TILT SUPPORT





**SIZE 3** // AGES 6 - 8

	Ove	Overall Dimensions				Seat Dimensions				
T13	D375	D375 W420 H665				D296 W387 H350				
Weight capacity: 95kg		GN	В	Р	R	0	Υ	L		
		СВ	С	Ш						

**SIZE 4** // AGES 8 - 11

	Ov	Overall Dimensions				Seat Dimensions				
T14	D4 <sup>-</sup>	D410 W430 H695				D296 W387 H385				
Weight capacity: 95kg		GN	В	Р	R	0	Υ	L		
		СВ	С	Ш						






**SIZE 5** // AGES 11 - 14

	Over	Overall Dimensions					Seat Dimensions				
T15	D475	D475 W500 H785 D406 W423 H420									
Weight capad	city: 140kg	GN	В	Р	R	0	Υ	L			
		СВ	С	вк	GR	BU	Ш				

**SIZE 6** // AGES 14+

	Overall Dimensions					Seat Dimensions				
T16	D475 W500 H825				D363 W423 H460					
Weight capacity: 140	)kg	GN	В	P	R	0	Υ	L		
		СВ	С	вк	GR	BU				



## SKID

The Titan Skid chair ensures ultimate classroom safety. It is for children aged between 6 to 14+ years. The seat shell is moulded from one piece of impact resistant polypropylene and bolted to a tubular steel base which has joined legs for more strength and stability. The combination of anti-tilt legs and new redesigned foot means the chair won't rock, tip, or glide across the floor.



U



8<sup>H</sup> HOURS USAG



LUMBAR ANTI TILT SUPPORT





**SIZE 3** // AGES 6 - 8

	Ove	Overall Dimensions				Seat Dimensions				
T23 D370 W507 H655 D296 W387 H355										
Weight capacit	GN	В	Р	R	О	Υ	L			
		СВ	С	Ш						

**SIZE 4** // AGES 8 - 11

	Overall Dimensions				Seat D	ons					
T24	D380 W	D380 W507 H655					D296 W387 H385				
Weight capacity: 95	ikg	GN	В	Р	R	0	Υ	L			
		СВ	С								





SIZE 5 //	7.025 11	1 -1							
	Over	all Dime	ensions	Seat Dimensions					
T25	D485	D485 W545 H790 D363 W423 H430							
Weight capa	city: 140kg	GN	В	Р	R	0	Υ	L	
		СВ	С	вк	GR	ви	Ш		



**SIZE 6** // AGES 14+

	Overd	all Dime	ensions		Seat Dimensions				
T26	D495	W545	H820		D363	W423 H	1460		
Weight capacity: 140	)kg	GN	В	Р	R	0	Υ	L	
		СВ	С	вк	GR	BU	П		



### **SWIVEL CHAIRS**

The Titan Swivel range is both innovative and stylish. Available in both junior and senior sizes, the swivel range has been created specifically for children ranging from 6 years of age to 11+. The seats have been ergonomically designed for comfort while also easily allowing for the height to be adjusted to the users preferred setting. Both Titan's swivel chairs and stools come with a super strong chrome base, easy glide wheels and gas lift.













#### JUNIOR SWIVEL CHAIR CHROME BASE // AGES 6 - 11

	Ove	rall Dime	Seat Dimensions					
T30	D60	600 W600 H765 - 820 D320 W387 H365 - 435						
Base diameter: 600 Weight capacity: 97kg		GN	В	Р	R	0	Υ	L
		SB	С	Ш				



#### SENIOR SWIVEL CHAIR CHROME BASE // AGES 11+

	Overall Dimensions				Seat Dimensions				
T35	D600	W600	H845 -	930	D406	W423 H	H435 - 5	25	
Base diameter: 600 Weight capacity: 107	'kg	GN	В	Р	R	0	Υ	L	
		SB	С	вк	GR	BU	П		



#### JUNIOR SWIVEL CHAIR BLACK BASE // AGES 6 - 11

	Overall Dime	nsions		Seat Dimensions					
T30BK	D600 W600	H765 -	820	D320	W387 F	1365 - 4	35		
Base diameter: 600 Weight capacity: 97k	<b>GN</b>	В	Р	R	0	Υ	L		
	SB	С							



#### SENIOR SWIVEL CHAIR BLACK BASE // AGES 11+

	Overd	all Dime	ensions		Seat Dimensions					
T35BK	D600	W600	H845 -	930	D406	W423 H	H435 - 5	25		
Base diameter: 600 Weight capacity: 107	'kg	GN	В	Р	R	0	Υ	L		
		SB	С	вк	GR	BU				



### **SWIVEL STOOLS**

The Titan Swivel range is both innovative and stylish. Available in both junior and senior sizes, the swivel range has been created specifically for children ranging from 6 years of age to 11+. The seats have been ergonomically designed for comfort while also easily allowing for the height to be adjusted to the users preferred setting.









CLASSROOM SAFE



#### JUNIOR SWIVEL STOOL CHROME BASE // AGES 6 - 11

	Overd	Overall Dimensions				Seat Dimensions				
T32	D600	W600	H445 -	500	D390	W420 I	H405 - 4	175		
Base diameter: 600 Weight capacity: 97	GN	В	Р	R	0	L	СВ			
		С	вк	GR	П					



#### SENIOR SWIVEL STOOL CHROME BASE // AGES 11+

	Overd	Overall Dimensions				Seat Dimensions				
T33	D600	W600	H505 -	605	D414 \	W420 H	H415 - 51	5		
Base diameter: 600 Weight capacity: 97	kg	GN	В	Р	R	0	L	СВ		
		С	вк	GR						



#### JUNIOR SWIVEL STOOL BLACK BASE // AGES 6 - 11

	Overall Dim	ensions		Seat Dimensions				
T32BK	D600 W600	H445 -	500	D390	W420 H	H405 - 4	75	
Base diameter: 600 Weight capacity: 97	<b>GN</b> kg	В	Р	R	0	L	(	
	С	вк	GR					



#### SENIOR SWIVEL STOOL BLACK BASE // AGES 11+

	Over	all Dime	ensions		Seat Dimensions					
T33BK	W600	H505 -	605	D414 \	W420 ⊢	1415 - 51	5			
Base diameter: 60 Weight capacity: 9	-	GN	В	Р	R	0	L	СВ		
		С	вк	GR	Ш					



### **MOVE**

The Titan Move chairs have been designed specifically to target the need for mobility in educational settings. The chairs allow for students to move around the classroom safely creating a more dynamic learning space. Suitable for children aged 14+, the Move can be used for either individual or collaborative use within the classroom.

ANTI-TILT

ULTRA STRONG **5**YR GUARANTEE

8H HOURS USAGE

CLASSROOM SAFE

OM LUMBAR SUPPORT



#### MOVE // AGES 14+

	Overa	Overall Dimensions				Seat Dimensions					
T301	D495	D495 W520 H830 D363 W423 H445									
Back dimensions W403 H400		GN	В	Р	R	0	Υ	L			
Weight capacity:	130kg	SB	С	вк	GR	BU					



## **STOOLS**

An ideal option for labs due to their unique frame style that protects all laboratory flooring or matting and their impact resistant polypropylene shell. The Titan Stool is stackable or can be easily placed under desks making it perfect for versatile working environments that require a mixture of standing and sitting work for children aged from 6 to 14+ years. Ergonomically designed, and the frame includes a built-in footrest to provide extra comfort.



ULTRA STRONG









	Overall D	Overall Dimensions				ons			
Т90	D485 W5	D485 W550 H520			D361 W365 H435				
Weight capacity:	GN	В	Р	R	0	L			
		SB	С	вк	GR				



**SIZE 4** // AGES 8 - 11

	Overall	Dimensions	Seat (	ons					
T91	D485 W	D485 W550 H650			D361 W365 H565				
Weight capac	Weight capacity: 97kg			Р	R	0	L		
		SB	С	вк	GR				



SI7E 5 // AGES 11 - 1/

SIZE 5 // /	4GES 11 - 12	4					
	Overall I	Seat [	Dimensi	ons			
Т92	550 H685		D361	W365 H	1610		
Weight capac	ity: 107kg	GN	В	Р	R	O	L
		SB	С	вк	GR	Ш	



**SIZE 6** // AGES 14+

	Overall I	Dimensions		Seat Dimensions							
Т93	D485 W5	D485 W550 H770				D361 W365 H690					
Weight capacity: 107kg		GN	В	Р	R	0	L				
			С	вк	GR	Ш					



### **HIGH CHAIR**

If you're looking for the ultimate lab chair, then look no further. These seats are ergonomically designed with integral lumbar support to ensure pupils sit with perfect posture while the frame includes a built-in footrest to promote extra comfort for children from aged 6 to 14+ years.



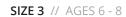






CLASSROOM SAFE





	Ove	Overall Dimensions				Seat Dimensions					
T60	D48	5 W550	H845		D363 W423 H460						
Weight capa	GN	В	Р	R	0	Υ	L				
		SB	С	вк	GR	BU	Ш				



**SIZE 4** // AGES 8 - 11

	Ove	Overall Dimensions				Seat Dimensions				
<b>T61</b> D485 W555 H955					D363	W423 H	H570			
Weight capacity: 95kg		GN	В	Р	R	0	Υ	L		
		SB	С	вк	GR	BU				



**SIZE 5** // AGES 11 - 14

	Over	all Dime	nsions		Seat [	Dimensi	ons	
T62	D485	W550	H1010		D363	W423 H	H615	
Weight capa	icity: 140kg	GN	В	Р	R	0	Υ	L
		SB	С	вк	GR	BU	П	



**SIZE 6** // AGES 14+

	Overd	all Dime	ensions		Seat D	Dimensio	ons	
T63	D485	W550	H1085		D363	W423 H	1690	
Weight capacity: 140	Okg	GN	В	Р	R	0	Υ	L
		SB	С	вк	GR	BU	Ш	





### **ARC**

115<sup>KG</sup>

Arc is endlessly adaptable and designed for use within multiple environments, such as the secondary and further education sectors, café and conference facilities, and the healthcare sector. Arc's compound curves provide comfort, ergonomics, and strength. The bag base and arm tablet accessories allow the creation of a personal workspace in and around the chair. It is one of a limited number of products that has been certified to both Parts 1 & 2 of the education standard BS EN 1729, specifying strength, stability, and ergonomic requirements.



#### FOUR-LEG

	Seat Dimensions	Back Dimensions
TA1_5 SIZE 5	D410 W425 H430	W405 H425
TA1_6 SIZE 6	D410 W425 H460	W405 H425

FR: UL94 V-2 Material: Polypropylene











#### FOUR-LEG WITH BRACE

	Seat Differsions	BUCK DIFFICUSIONS
TA2_5 SIZE 5	D410 W425 H430	W405 H425
TA2_6 SIZE 6	D410 W425 H460	W405 H425

FR: UL94 V-2 Material: Polypropylene













	Seat Dimensions	Back Dimensions
TA3_5 SIZE 5	D410 W425 H430	W405 H425
TA3_6 SIZE 6	D410 W425 H460	W405 H425

FR: UL94 V-2 Material: Polypropylene













#### **REVERSE CANTILIVER**

	Seat Dimensions	<b>Back Dimensions</b>	
TA4_5 SIZE 5	D410 W425 H430	W405 H425	
TA4_6 SIZE 6	D410 W425 H460	W405 H425	


FR: UL94 V-2 Material: Polypropylene











### **ARC**

GUARANTEE

115<sup>KG</sup> TOLERANCE

Arc was conceived and designed in the UK. It is a new aesthetic for Titan and will define the brand for years to come. It is a robust, single shell, injection moulded chair - multipurpose and versatile with various leg sets and colour palettes from which to choose. It is 100% recyclable, fire retardant and contains an antimicrobial additive which is clinically proven to kill >99.9% of MRSA and E Coli bacteria whilst also inhibiting fungal growth.



	Seat Dimensions	Back Dimensions
TA5_5 SIZE 5	D410 W425 H610	W405 H425
TA5_6 SIZE 6	D410 W425 H685	W405 H425

FR: UL94 V-2 Material: Polypropylene











TA6 SIZE 6

MOBILE FOUR-LEG



Seat Dimensions

D410 W425 H460





**Back Dimensions** 

W405 H425











	Seat Dimensions		<b>Back Dimensions</b>		
т	Ά7	D410 W425 H445-538	W405 H425		

FR: UL94 V-2 Material: Polypropylene









FR: UL94 V-2 Material: Polypropylene

TA8



DYNAMIC 3D TILT & PERSONAL WORKSPACE

D410 W425 H470-535

Seat Dimensions





**Back Dimensions** 

W405 H425

Coral Grape Forest Marigold Anthracite Steel Blue



### **ARC**





We recognise that understanding Titan's relationships with the environment in the design and manufacturing process has never been so important. We want to ensure that we do our part in having the smallest impact possible on the planet. Titan has attained ISO 14001 certification which is the international standard that specifies requirements for an effective environmental management system (EMS). It provides a framework that we as an organisation can follow, rather than simply establishing environmental performance requirements.



#### COMMUNITY

	Seat Dimensions	Back Dimensions
TA9	D410 W425 H470	W405 H425



#### **COMMUNITY & PERSONAL WORKSPACE**

	Seat Dimensions	Back Dimensions
TA10	D410 W425 H470	W405 H425

FR: UL94 V-2 Material: Polypropylene









FR: UL94 V-2 Material: Polypropylene











#### **SWIVEL**

Seat Dimensions		<b>Back Dimensions</b>	
TA11	D410 W425 H795-890	W405 H425	



#### **SWIVEL & PERSONAL WORKSPACE**

	Seat Dimensions	Back Dimensions
TA12	D410 W425 H820-890	W405 H425

FR: UL94 V-2 Material: Polypropylene









FR: UL94 V-2 Material: Polypropylene













## **FOLDING CHAIR**



The Titan Folding and Flat Folding Chair are perfect for large events, such as assemblies and gatherings. Designed with integrated linking clips, the chairs' folding ability provides for convenient and compact storage. Titan's Folding and Flat Folding Chairs not only combine double riveted construction and heavy-duty feet to provide extra strength and stability but have also been ergonomically moulded for user comfort with a breathable fan design.



#### **FOLDING CHAIR**

	Seat Dimensions	Back Dimensions
TCFAFCLK	D395 W395 H440	D440 H460



#### FLAT FOLDING CHAIR

	Seat Dimensions	Back Dimensions
TCFLFC	D395 W395 H440	W395 H160

FR: Low Material: Polypropylene















	Capacity	Seat Dimensions
TC40T	40	D540 W1120 H1000
ТС70Т	70	D1750 W790 H1100
TC140T	140	D1750 W790 H2250






### **TITAN ACCESSORIES**

Titan has a range of accessory products to suit your needs. All our accessories are made from durable materials and are designed to improve the functionality of our range.

The Fabric Seat Pad is available in an unlimited choice of fabrics and can help give the user better comfort. The Linking Clip can be used to connect One Piece sizes 5 and 6 chairs making them ideal for assemblies and events. The Trolleys can be used to easily transport Titan chairs and desks, which is perfect for a versatile educational environment.

#### **CAMIRA PHEONIX OPTIONS**



#### **FABRIC SEAT PAD**

	Overall Dimensions
Т8	D345 W365

Upholstered in Camira Phoenix fabric Minimum order quantity of 5







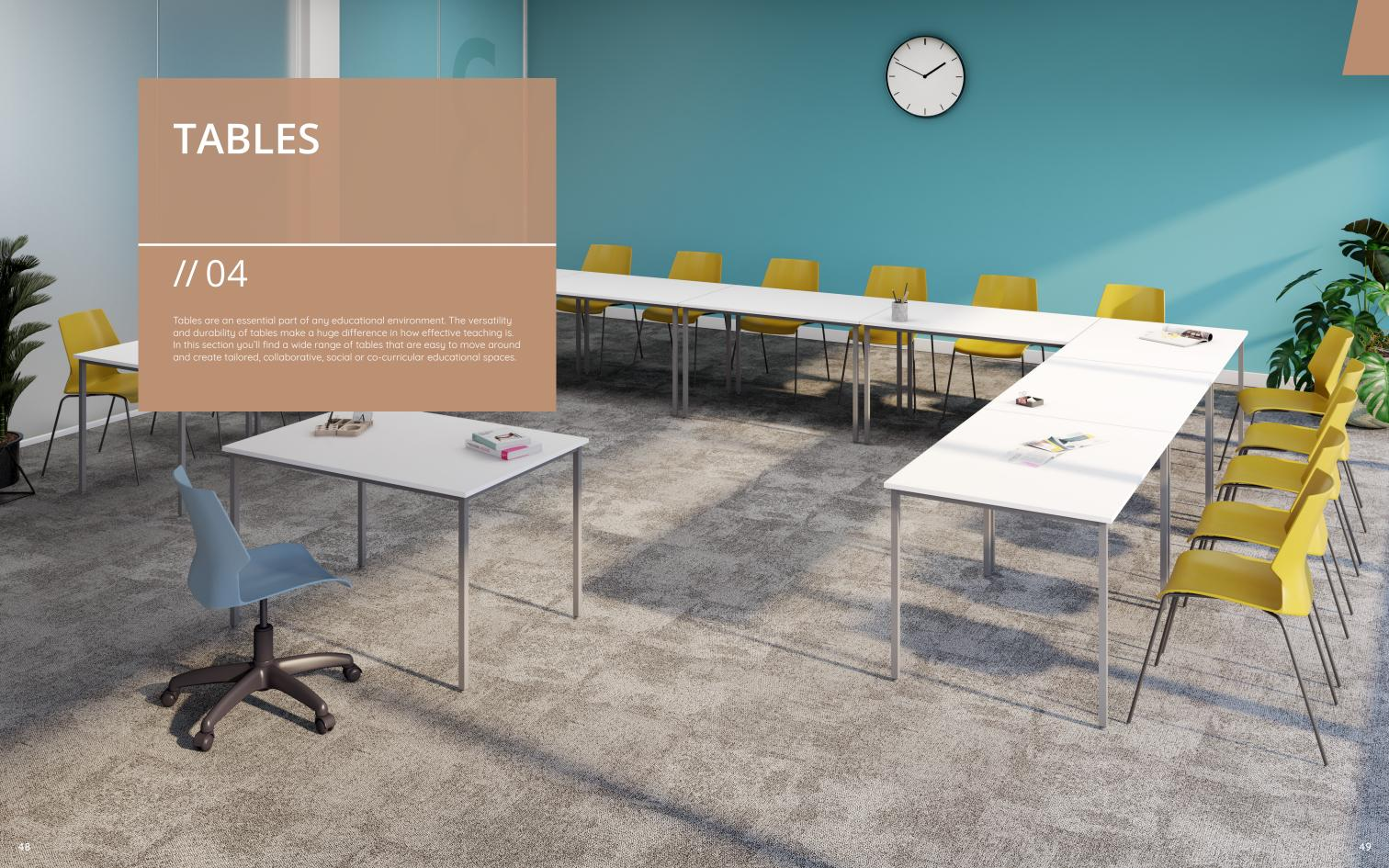
#### ONE PIECE LINKING CLIP

7	for One Piece size 5	5 & 6



#### **TROLLEY**

		Overall Dimensions	Overall Dimensions
for One Piece size 5 & 6	T40	D480 W650 H1158	D480 W650 H1158





### **TABLES**

A great selection of multi-purpose PU edged school tables that come in a range of heights and widths, making them suitable for both primary, secondary and further educational spaces.

Supplied KD or through our D&I service these offer a cost-effective solution to creating collaborative spaces.







#### 590 HIGH PU EDGE TABLES SIZE 3 // AGES 6 - 8

		Overall Dimensions
T-TABLE-1259	Rectangular table	D600 W1200 H590
T-TABLE-6059	Square table	D600 W600 H590

#### TOP FINISHES // FRAME FINISH









#### **640 HIGH PU EDGE TABLES SIZE 4** // AGES 8 - 11

		Overall Dimensions
T-TABLE-1259	Rectangular table	D600 W1200 H590
T-TABLE-6064	Square table	D600 W600 H640

#### TOP FINISHES // FRAME FINISH











#### 710 HIGH PU EDGE TABLES SIZE 5 // AGES 11 - 15

		Overall Dimensions
T-TABLE-1271	Rectangular table	D600 W1200 H710
T-TABLE-6071	Square table	D600 W600 H710

#### TOP FINISHES // FRAME FINISH









#### 760 HIGH PU EDGE TABLES SIZE 6 // AGES 14+

		Overdii Dimensions
T-TABLE-1276	Rectangular table	D600 W1200 H760
T-TABLE-6076	Square table	D600 W600 H760

#### TOP FINISHES // FRAME FINISH







## **EXAM DESKS**

The Titan Exam Desks have been designed to be both durable and practical. They have strong tubular steel legs for stability but can be easily folded away for compact storage. The Exam Desk Trolleys can be used to transport and store all the Titan Exams desk in quantities of 20 or 40.



EASY CLE

ULTRA

GUARANTEE







#### **EXAM DESK**

	Overall Dimensions
T10	D600 W600 H710

Graffiti proof wipe clean injection moulded polypropylene top with pen groove and ultra-strong 22mm diameter black EPC folding frame



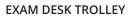
#### MDF EXAM DESK

		Overall Dimensions
TC66EDE	15mm thick top Economy	D600 W600 H720
TC66ED-PREM-720	18mm thick top Premium	D600 W600 H720

18mm thick beech laminate MDF with pen groove, 22mm diameter black EPC frame with integral safety bar to assist safer folding and storage







	Capacity	Overall Dimensions
TCEDT-20T	20	D1225 W660 H1150


Capacity: 20 exam desks



#### **EXAM DESK TROLLEY**

	Capacity	Overall Dimensions
T10-T	40	D1267 W600 H473

Capacity: 40 exam desks



### **MULTIPURPOSE TABLES**



Our Multipurpose Table range delivers on its promises. Choose from multiple desk configurations to tailor this furniture for your specific needs.





#### SEMI-CIRCULAR DESK

	Overall Dimensions
MPT1680SEMI	D800 W1600 H730

#### TRAPEZOIDAL DESK

	Overall Dimensions
OMPT1680TRAP	D692 W1600 H730



#### **RECTANGULAR DESK**

	Overall Dimensions
OMPT1280REC	D800 W1200 H730
OMPT1680REC	D800 W1600 H730
OMPT1880REC	D800 W1800 H730

- A range of tables in three different shapes to enable you to make the best use of your space
- Flat pack frame construction
  Ideal for constructing meeting or boardroom tables of

STOCKED TOP FINISHES // FRAME FINISH

















### **FOLDING TABLES**





Our Folding Tables are a range of furniture which allows instant re-configuration. A sturdy folding frame, with 25mm thick table tops and a choice of four top finishes and two frame finishes. These tables offer versatility within an educational space with the ability to reconfigure at any point.





#### D-END

	Overall Dimensions
OUFT1680DEND	D800 W1600 H725

TRAPEZOIDAL

	Overdii Dimensions
OUFT1680TRAP	D800 W1600 H725



- Fold flat legs for easy storageChrome and silver leg options
- Ideal for multi-functional rooms where space is a premium

#### RECTANGULAR

	Overall Dimensions
OUFT1270	D700 W1200 H725
OUFT1280	D800 W1200 H725
OUFT1470	D700 W1400 H725
OUFT1670	D700 W1600 H725
OUFT1680	D800 W1600 H725

#### STOCKED TOP FINISHES // FRAME FINISH











MADE TO ORDER TOP FINISHES







### **TILTING TABLES**





The Tilting Tables are a range of portable tables where the tops can be released and tilted 90 degrees, allowing secure storage and flexible working environments. Either stacked or nested, these tables are ideal for rooms where space is a premium. The castors are also lockable which allows them to be temporarily locked in at any point.





#### D-END

	Overall Dimensions
DTT1470DEND	D700 W1400 H720
OTT1680DEND	D800 W1600 H720



	Overall Dimensions
OTT1680TRAP	D700 W1600 H720



#### RECTANGULAR

	Overall Dimensions
OTT1270	D700 W1200 H720
OTT1280	D800 W1200 H720
OTT1470	D700 W1400 H720
OTT1480	D800 W1400 H720
OTT1670	D700 W1600 H720
OTT1680	D800 W1600 H720

- A mobile table with a top that can be released and tilted 90 degrees for easy storage
- Available with a white or silver frame
- Can be stacked or nested
- Ideal for multi-functional rooms where space is at a premium
- Lockable castors

STOCKED TOP FINISHES // FRAME FINISH









MADE TO ORDER TOP FINISHES







### **COVE DESK**

**5**YR COMPONENT GUARANTEE 2YR UPHOLSTERY GUARANTEE

Our cove desks have been designed to fit perfectly in further education settings. These desks can be arranged in various ways, tailored to the users own personal needs and requirements. Our solitary workstations are the perfect solution for loud and busy educational environments, creating a space to quietly work and study in privacy.



#### **COVE DESK**

	Overall Dimensions	Desk Height
FK1200	D800 W1200 H1400	720

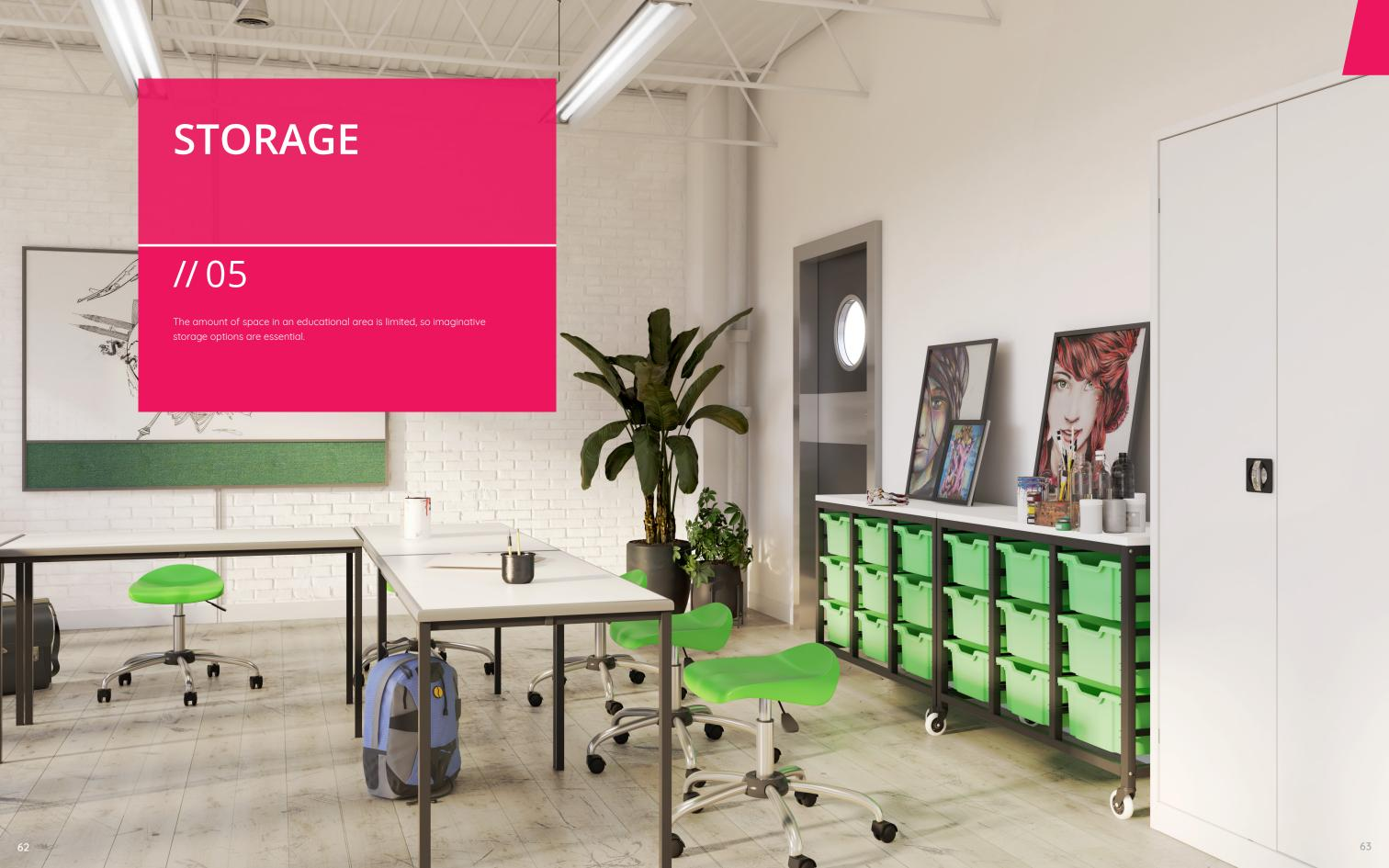
FR: Subject to fabric selected Material: FSC birch plywood, FSC beech, powder coated mild steel, CMHR foam



#### **COVE DESK**

	Overall Dimensions	Desk Height
FK1400	D800 W1400 H1400	720

FR: Subject to fabric selected Material: FSC birch plywood, FSC beech, powder coated mild steel, CMHR foam





### **SMALL TRAYS**

The Titan small trays are ideal for compact classroom settings. The Titan trays come in stacks of 6, 12, and 18, perfect for fitting in smaller spaces and storing book bags, stationery, and notebooks. These trays have been designed specifically to allow for mobility within classrooms, with easy-glide wheels.



#### SMALL 6 TRAYS

	Overall Dimensions
T-STOR-6D-F01BLUE	D438 W390 H795



#### SMALL 12 TRAYS

	Overall Dimensions
T-STOR-12D-F01BLUE	D438 W748 H795



#### **SMALL 18 TRAYS**

	Overall Dimensions
T-STOR-18D-F01BLUE	D438 W1106 H795

For a full list of available tray colours, please go to page 91.



## **MEDIUM TRAYS**

The Titan medium trays are perfect for any educational settings. The Titan trays come in stacks of 3, 6, or 9, and are ideal for storing stationery, books, and larger items that are in need of a permanent home. Created with mobility and connectivity in mind, the Titan trays provide easy glide wheelbases.



#### **MEDIUM 3 TRAYS**

	Overall Dimensions
T-STOR-3D-F02BLUE	D438 W390 H795



#### MEDIUM 6 TRAYS

	Overall Dimensions	
T-STOR-6D-F02BLUE	D438 W748 H795	



#### **MEDIUM 9 TRAYS**

	Overall Dimensions
T-STOR-9D-F02BLUE	D438 W1106 H795

For a full list of available tray colours, please go to page 91.



## **LARGE TRAYS**

The Titan large trays are ideal for a range of educational settings. The Titan trays come in stacks of 2, 4 and 6, perfect for storing education items, books, and equipment. All Titan trays have been designed with easy glide wheelbases to provide much needed mobility and collaboration in educational spaces.





#### LARGE 2 TRAYS

	Overall Dimensions
-STOR-2D-F25BLUE	D438 W390 H795

**LARGE 4 TRAYS** 

	Overall Dimensions
T-STOR-4D-F25BLUE	D438 W748 H795



#### LARGE 6 TRAYS

	Overall Dimensions
T-STOR-6D-F25BLUE	D438 W1106 H795

For a full list of available tray colours, please go to page 91.



### **STEEL STORAGE**







Manufactured from fully welded, epoxy powder coated steel; our steel storage is the perfect solution for educational spaces that need to store crucial documents. All units are complete with integral lock and two keys for added security and can be used in both a school office or university classroom.



#### CUPBOARDS

	Overall Dimensions
TCSDDC1000	D420 W920 H1000
TCSDDC1790	D420 W920 H1790
TCSDDC1950	D420 W920 H1950

TCS-SHELF-BK - Dual purpose cupboard shelf. Sold individually



#### **TAMBOURS**

	Overall Dimensions
TCSOT1050	D450 W1000 H1050
TCSOT1950	D450 W1000 H1950

TCSOTFF - Roll out Tambour filing frame. Sold individually TCS-TAM-SHELF - Dual purpose Tambour shelf. Sold individually



#### FINISHES







## **WOODEN STORAGE**





Manufactured from hard-wearing MFC from environmentally responsible sources; our Wooden Storage solutions are both stylish and practical.





#### **BOOKCASES**

#### CUPBOARDS

	Shelves		Dimensio	ns
		W	D	Н
WDS745	1	800	450	730
WDS845	1	800	450	800
WDS1245	3	800	450	1200
WDS1645	3	800	450	1600
WDS1845	4	800	450	1800
WDS2045	4	800	450	2000

	Shelves	Dimensions		ns
		W	D	Н
WDS745CP	1	800	450	730
WDS845CP	1	800	450	800
WDS1245CP	3	800	450	1200
WDS1645CP	3	800	450	1600
WDS1845CP	4	800	450	1800
WDS2045CP	4	800	450	2000

#### STOCKED FINISHES

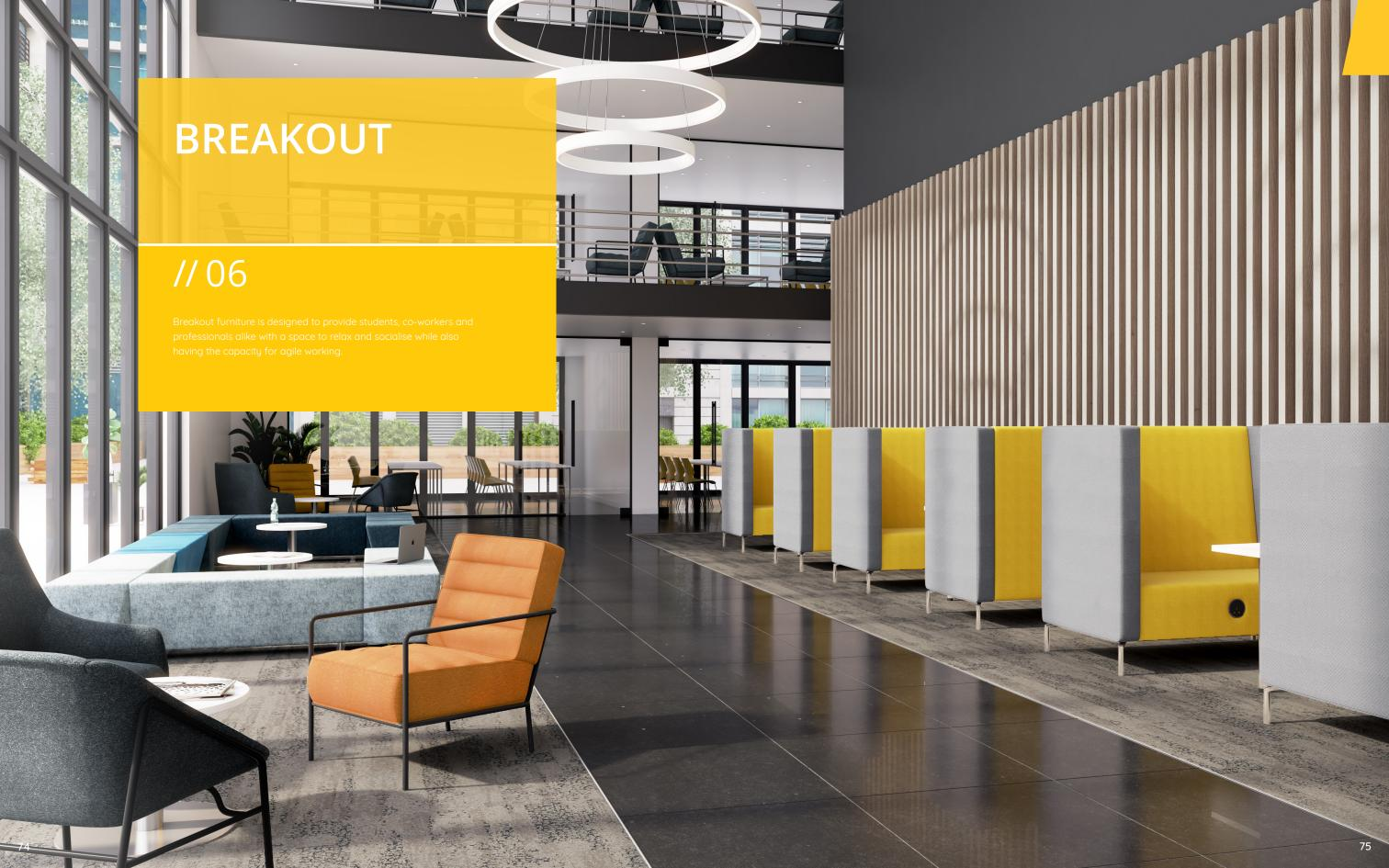






#### MADE TO ORDER FINISHES







### **CHAIRS - SOFT SEATING**

5<sup>YR</sup>
COMPONENT
GUARANTEE

2YR UPHOLSTERY GUARANTEE 115<sup>KG</sup>
WEIGHT
TOLERANCE

5<sup>H</sup>

Our Soft Seating range is available in a variety of colours. Its contemporary and stylish look makes it easily adaptable for an array of different educational spaces.



	Seat Dimensions	<b>Back Dimensions</b>
OF0704	D540 W600 H390	D600 H440

FR: Med

JADE

Fabric: 100% Man-made







#### PEARL


Seat Dimensions		Back Dimensions
OF0705	D490 W490 H400	D570 H560

FR: Med Fabric: 100% Man-made









### **PHONICS**

5<sup>YR</sup> COMPONENT GUARANTEE 2YR UPHOLSTERY GUARANTEE

Seat Dimensions

D550 W550 H450

D550 W1040 H450

D550 W1650 H450

230 KG WEIGHT TOLERANCE



Our Phonic range includes a high back acoustic booth, with optional additional extras transforming it from a sofa into a multimedia enabled meeting space. Available through our unlimited fabric service, to ensure it compliments your existing interior.





		Seat Dimensions	<b>Back Dimensions</b>
OF3901	ARMCHAIR	D550 W550 H490	W550 H850
OF3902	2 SEATER	D550 W1100 H490	W1100 H850
OF3903	3 SEATER	D550 W1650 H490	W1650 H850

		Dimensions
OF3903IW	INFILL PANEL	W1000 H1275
OF0903TAB	TABLE	D910 - 400 W1400 H1275

FR: Subject to fabric selected Material: 100% Man-made



FR: Subject to fabric selected Material: 100% Man-made

ARMCHAIR

2 SEATER

3 SEATER

LOW

OF3900

OF3904

OF3905



**Back Dimensions** 

W550 H490

W1040 H490

W1650 H490

#### MADE TO ORDER TABLE FINISHES // FRAME FINISHES

ВЕЕСН	NOVA OAK	DARK WALNUT	GREY OAK	MAPLE	WHITE	//	SILVER
BE	NO	DW	GO	MA	WH	//	SV



# **PICNIC**

With 2 table heights available, these benches and tables are perfect for social and collaborative working spaces.









#### **LOW TABLE**

	Dimensions
PCTL1680	W1600 D800 H751
PCTL1880	W1800 D800 H751
PCTL2000	W2000 D800 H751

#### **HIGH TABLE**

	Dimensions
PCTH1680	W1600 D800 H1111
PCTH1880	W1800 D800 H1111
PCTH2000	W2000 D800 H1111



#### BENCH

	Seat Dimensions
PCB1435 (FITS 1600 TABLE)	W1400 D350 H421
PCB1635 (FITS 1800 TABLE)	W1600 D350 H421
PCB1835 (FITS 2000 TABLE)	W1800 D350 H421

TOP FINISHES // FRAME FINISHES















## **TEACHER FURNITURE**





115KG WEIGHT





#### SINGLE LEVER

	Overall Dimensions	Seat Dimensions
CH2804	D450 W470 H460 - 590	D450 H500

FR: Med Fabric: 100% Man-made Mechanism: Fixed





#### HIGH BACK

	Overall Dimensions	Seat Dimensions
CH2800	D450 W470 H460 - 590	D450 H500

FR: Med Fabric: 100% Man-made Mechanism: PCB











#### SINGLE DESK & MODESTY PANELS

	Overall Dimensions
SINGLE DESK	
STB1274REC	D746 W1228 H725
STB1574REC	D746 W1532 H725
STB1774REC	D746 W1786 H725
SINGLE DESK + MODESTY PANELS	
STB1274RECMD	D746 W1228 H725
STB1574RECMD	D746 W1532 H725
STB1774RECMD	D746 W1786 H725



	Overall Dimensions
2 DRAWER	
STB12RECDRW2	D746 W1228 H725
STB15RECDRW2	D746 W1532 H725
STB17RECDRW2	D746 W1786 H725
3 DRAWER	
STB12RECDRW3	D746 W1228 H725
STB15RECDRW3	D746 W1532 H725
STB17RECDRW3	D746 W1786 H725









### **MOBILE SCREENS**

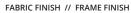


These screens can be used for project-based tasks in educational settings such as university classrooms, serving a dual purpose of separating space between groups and enabling collaborative work.



#### FABRIC - SINGLE TOOLRAIL

	Overall Dimensions
TKT1SKT0815UNB1	W800 H1500
TKT1SKT1015UNB1	W1000 H1500
TKT1SKT0818UNB1	W800 H1800
TKT1SKT1018UNB1	W1000 H1800











#### FABRIC - TRIPLE TOOLRAIL

	Overall Dimensions
TKT2SKT0815UNB1	W800 H1500
TKT2SKT1015UNB1	W1000 H1500
TKT2SKT0818UNB1	W800 H1800
TKT2SKT1018UNB1	W1000 H1800

#### FABRIC FINISH // FRAME FINISH











#### WHITEBOARD - SINGLE TOOLRAIL

	Overall Dimensions
TKT3SKT0815UNB1	W800 H1500
TKT3SKT1015UNB1	W1000 H1500
TKT3SKT0818UNB1	W800 H1800
TKT3SKT1018UNB1	W1000 H1800

#### FABRIC FINISH // FRAME FINISH







#### WHITEBOARD - SINGLE TOOLRAIL


	Overall Dimensions
TKT4SKT0815UNB1	W800 H1500
TKT4SKT1015UNB1	W1000 H1500
TKT4SKT0818UNB1	W800 H1800
TKT4SKT1018UNB1	W1000 H1800

#### FABRIC FINISH // FRAME FINISH





// SCREENS & WHITEBOARDS // SWATCHES



#### SCREEN TOOLRAIL ACCESSORIES

#### TRAY COLOUR SWATCHES



91



Pastel Blue

